Community Data	For city tax and budget questions, call:
----------------	--

Incorporated		1854		
Form of Govern	Form of Government		Mayor-Council	
Population (2013 Estimate):			294,873	Office of Financial Services
2014 per capita	budgeted Cit	y Services	\$1,965	651-266-8800
2014 per capita	City Property	Tax Payment	\$345	
Square Miles			51.98	Office of Mayor Christopher B. Coleman
Bond Rating			AAA (S&P); AAA (Fitch)	651-266-8510
Libraries				Councilmember Offices
Facilities			13	Councilmember Offices
Bookmobi	ile		1	Ward 1
Holdings (2	2014)		1,092,174	Dai Thao
Circulation	n (2014)		2,608,100	651-266-8610
Visits (201	.4)		1,951,938	
Public Acce	ess Compute	rs	490	Ward 2
Homework	k Centers		6	Dave Thune
				651-266-8620
Parks and Recr				
Number of			3,900	Ward 3
Recreation			24	Chris Tolbert
Senior Cen			1	651-266-8630
Golf Cours			4	
Swimming			4	Ward 4
Tennis Cou			77	Russ Stark
	onservatory		1	651-266-8640
	Picnic Facilities		17	Mord F
	Ball Fields		196 1	Ward 5 Amy Brendmoen
•	Municipal Regional Ballpark			•
Miles of Trails			108	651-266-8650
Miles of Parkways			42	
Boulevard and Park Trees		ees	500,000	Ward 6
Oldest Par			Rice Park (1849)	Dan Bostrom
Most Visite	ed Park		Como Park (4.4 million)	651-266-8660
Fire Protection				Ward 7
Stations			15	Kathy Lantry
Firefighters	Firefighters (authorized 2013)		432	651-266-8670
Structure F	ires (2013)		796	
	and Incident	s (2013)	8,341	Published by the
		- (/	29,578	Office of Financial Services
Hydrants	EMS Incidents (2013)		6,432	700 City Hall
rryarants			0,432	15 W. Kellogg Boulevard
Police Protectio	on			Phone: 651-266-8800
Districts, Substations, Storefronts			11	http://www.stpaul.gov/budget
Sworn Police Officers (authorized 2014)			615	AA-ADA-EEO Employer
Calls for Service (2014)			243,598	
Miles of		Other Infrastructu	re	
Streets	851	City-owned Bridge		
Sidewalks	1,007	Parking Meters	1,838	Call Ramsey County for other property tax and assessment

391

65,000

40,000

information

651-266-2000

Intersections with Signals

Traffic Signs

834 Street lights

Storm Sewers

Water Mains

Sanitary Sewers

804

City of Saint Paul 2015 Budget



The Most Livable City in America

The information presented reflects a brief overview of the City's 2015 Adopted Budget. For more details please refer to our website:

www.stpaul.gov/budget

2015 Adopted City and Library Budgets

(in millions)

(includes internal transfers and subsequent year debt payments)

\$523

\$52

Operations (General fund and Special funds)

Capital Improvements

Debt Service	\$63
Total	\$587

2015 Adjusted City and Library Budgets

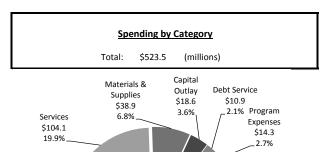
(in millions)

(without internal transfers and subsequent year debt payments)

Operations (General fund and Special funds)	\$478
Debt Service	\$50
Total	\$527
Capital Improvements	\$52

Total 2015 City Budget

(does not include capital budget)



Transfers &

Other

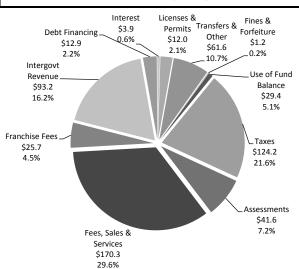
Spending

\$49.8

8.6%



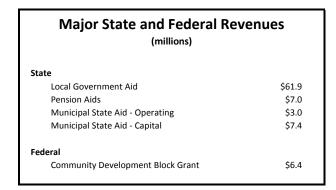
Employee Expenses \$281.0 48.7%



Total 2015 Operations Budget by Department

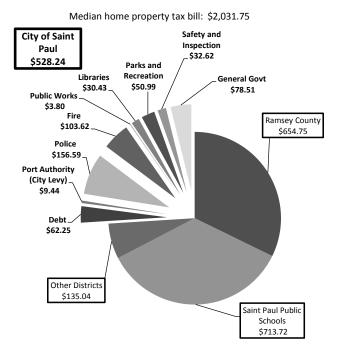
(Excludes Debt Service and Capital Improvements)

Department	Budget (thousands)	FTEs (rounded)
Attorney	\$8,838	64
Council	\$3,077	29
Emergency Management	\$1,373	8
Financial Services	\$18,392	47
Fire and Safety Services	\$65,122	474
General Government Accounts	\$11,990	0
StP-RC Health	\$3,573	38
HREEO	\$4,208	29
Human Resources	\$8,150	38
Libraries	\$18,259	175
Mayor's Office	\$2,311	16
Parks and Recreation	\$56,996	555
Planning & Economic Devel	\$48,275	72
Police	\$103,074	772
Public Works	\$140,082	384
Safety and Inspection	\$18,464	143
Office of Technology	\$11,262	76
Total	\$523,446	2,920



Property Taxes Share for a Median Home

2015 Tax Rates Applied to a Typical Home Valued at \$145,000



Estimated Market Value & Taxes by Property Type

